









KBC Group 2Q en 1H 2016 results Press presentation Johan Thijs, CEO KBC Group

Luc Popelier, CFO KBC Group

More detailed analyst presentation available at www.kbc.com

Important information for investors

- This presentation is provided for informational purposes only. It does not constitute an offer to sell or the solicitation to buy any security issued by the KBC Group.
- KBC believes that this presentation is reliable, although some information is condensed and therefore incomplete. KBC cannot be held liable for any loss or damage resulting from the use of the information.
- This presentation contains non-IFRS information and forward-looking statements with respect to the strategy, earnings and capital trends of KBC, involving numerous assumptions and uncertainties. There is a risk that these statements may not be fulfilled and that future developments differ materially. Moreover, KBC does not undertake any obligation to update the presentation in line with new developments.
- By reading this presentation, each investor is deemed to represent that it possesses sufficient expertise to understand the risks involved.



2Q 2016 key takeaways for KBC Group

STRONG BUSINESS PERFORMANCE IN 2Q16

Exceptionally good net result of 721m EUR in 2Q16 (and 1.11bn EUR in 1H16), as a result of:

- o Strong commercial bank-insurance franchises in our core markets and core activities
- o Q-o-q increase in customer loan and deposit volumes in most of our core countries
- o Slightly higher net interest income despite somewhat lower net interest margin q-o-q
- Higher net fee and commission income q-o-q (in line with guidance), despite net asset management outflows
- Higher net gains from financial instruments at fair value, higher realised AFS gains (mainly on Visa) and lower net other income
- o Combined ratio of 95% YTD. Excellent sales of both non-life and life insurance products
- o Good cost management resulted in a cost/income ratio of 56% YTD adjusted for specific items
- Low impairment charges. Net loan provision release of 1m EUR in 2Q16 in Ireland. We are lowering our impairment guidance for Ireland towards a 0m-40m EUR range for FY16

SOLID CAPITAL AND ROBUST LIQUIDITY POSITIONS

- Common equity ratio (B3 phased-in) of 14.9% based on the Danish Compromise at end 1H16, which clearly exceeds the new minimum capital requirements set by the ECB (9.75%) and the NBB (0.5%), i.e. an aggregate 10.25% for 2016. The B3 fully loaded common equity ratio stood at 14.9% based on the Danish Compromise at end 1H16
- **o** KBC remains adequately capitalised under 2016 EU-wide EBA stress test
- o Fully loaded B3 leverage ratio, based on current CRR legislation, amounted to 6.0% at KBC Group
- Continued strong liquidity position (NSFR at 123% and LCR at 132%) at end 1H16
- Interim dividend:
 - KBC will pay an interim dividend of 1 EUR per share in November 2016, as an advance payment on the total dividend
 - o This is the start of an interim dividend policy whereby KBC aims to pay each year an interim dividend of 1 EUR per share
- The current pay-out ratio policy (i.e. dividend + AT1 coupon) of at least 50% of consolidated profit is confirmed







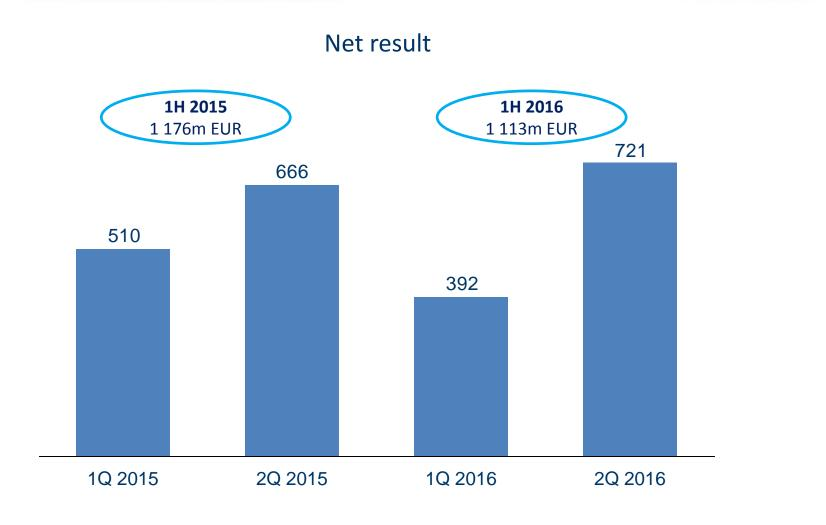






KBC Group Consolidated results 2Q 2016 performance

KBC Group: *Strong business performance in 2Q 2016*

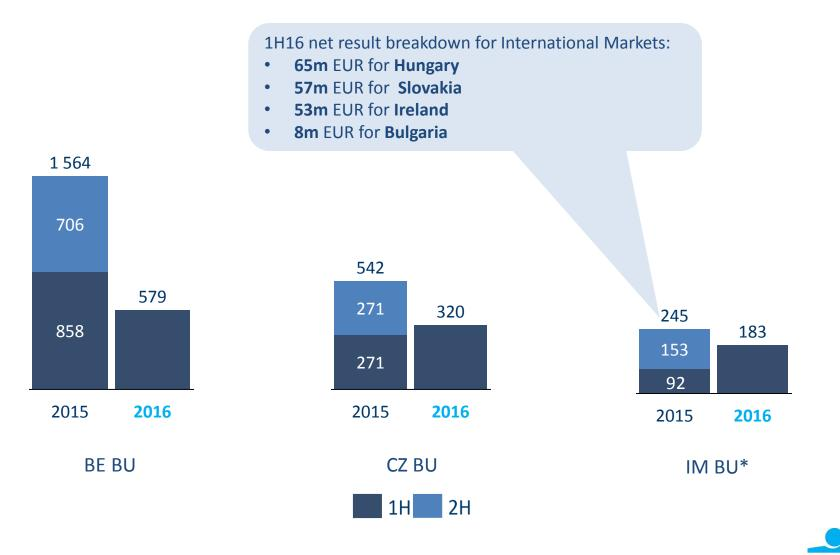




Amounts in millions of EUR

Net result per business unit:

IM BU^{*}: turnaround achieved



Amounts in millions of EUR

Net interest income:

Resilient Net Interest Income (NII) despite low yield environment and slightly lower Margin (NIM)

NII slightly up q-o-q: (+) lower funding costs, additional rate cuts on savings accounts, Net Interest Margin higher upfront prepayment fees, continued good volume growth in current accounts and loans and further positive effect of 2Q15 **2Q16 1Q16** enhanced ALM management 2.06% 1.96% 1.94% (-) lower reinvestment yields, hedging losses on previously refinanced mortgages, pressure on commercial loan margins in most core countries and a decrease of 9m EUR in NII from the dealing room 1092 1 070 1 067 -2% Q-o-q decrease of NIM is due to lower reinvestment yields, pressure on commercial loan margins in most core countries and hedging losses refinanced previously on mortgages partly offset by rate cuts on savings accounts and lower funding costs 2Q 2015 1Q 2016 **2Q 2016**

КВС

Insurance (1/2):

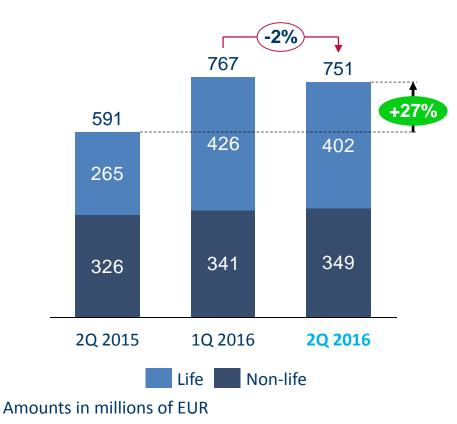
Strong performance on premium income

8

Non-life premium income increased by 7% y-o-y

Life premium income down by 6% q-o-q (due mainly to lower unit-linked single premiums in the Czech Republic) and up by 51% y-o-y (driven by significantly higher sales of guaranteed interest products in Belgium and higher sales of unit-linked products in the Czech Republic)

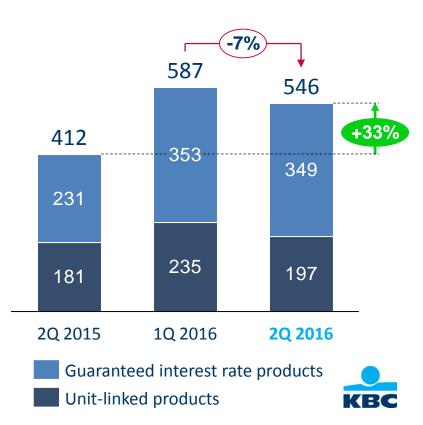
Gross earned premiums



Q-o-q decrease driven almost entirely by lower sales of unit-linked products (commercial effort in Belgium in 1Q16). Sales of interest guaranteed products stabilised due to commercial efforts.

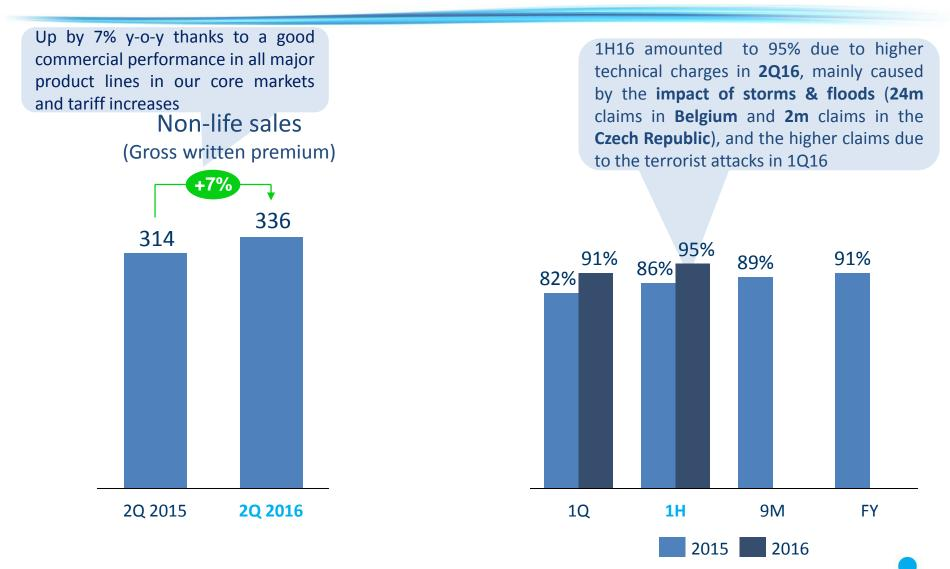
Y-o-y increase mainly explained by significantly higher sales of guaranteed interest products in Belgium and higher sales of unit-linked products in the Czech Republic

Life sales



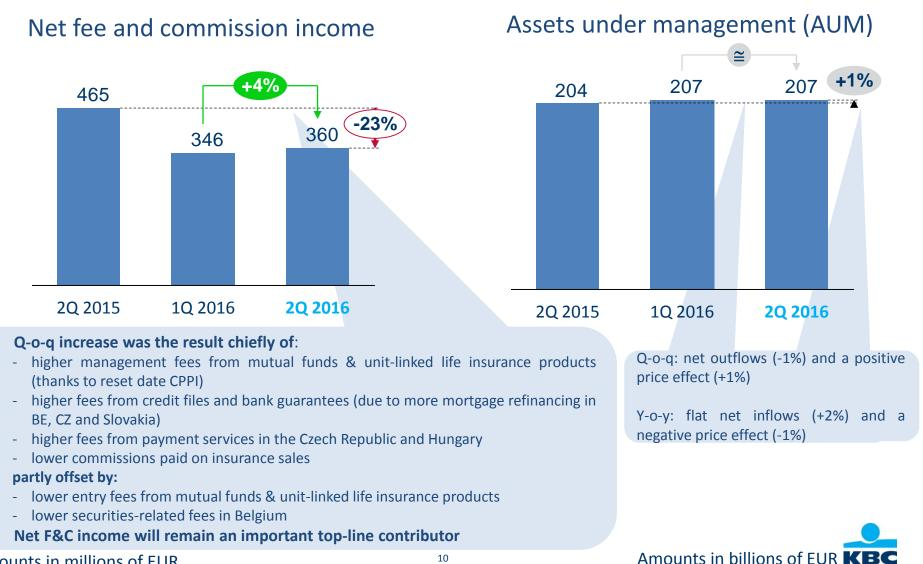
Insurance (2/2):

Strong non-life sales, claims significantly impacted by natural perils



Net fee and commission income:

Higher fee and commission income (in line with guidance)



Amounts in millions of EUR

Net gains on financial instruments at fair value: Higher fair value gains q-o-q

Q-o-q increase attributable chiefly to:

- (+) a positive change in market, credit and fair value adjustments (mainly as a result of model changes)
 - slightly better dealing room income
- (-) a negative change in ALM derivatives (13m EUR in 2Q16 compared with 20m EUR in 1Q16) due to a further decrease q-o-q in IRS rates

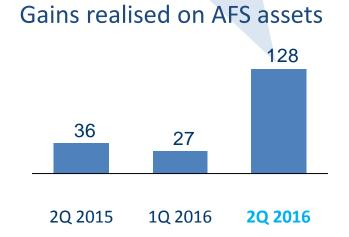




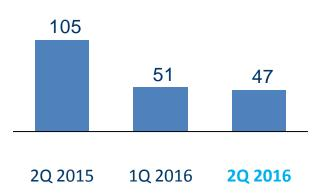
The other net income drivers:

Higher gains realised on AFS assets

Higher gains realised on AFS assets (q-o-q increase entirely on shares), mainly on:
Visa Europe Limited as a result of the public offer of Visa Inc. (99m EUR pre-tax and 84m EUR post-tax)
25m AFS gains as a result of the reduction of the equity portfolio at KBC Insurance



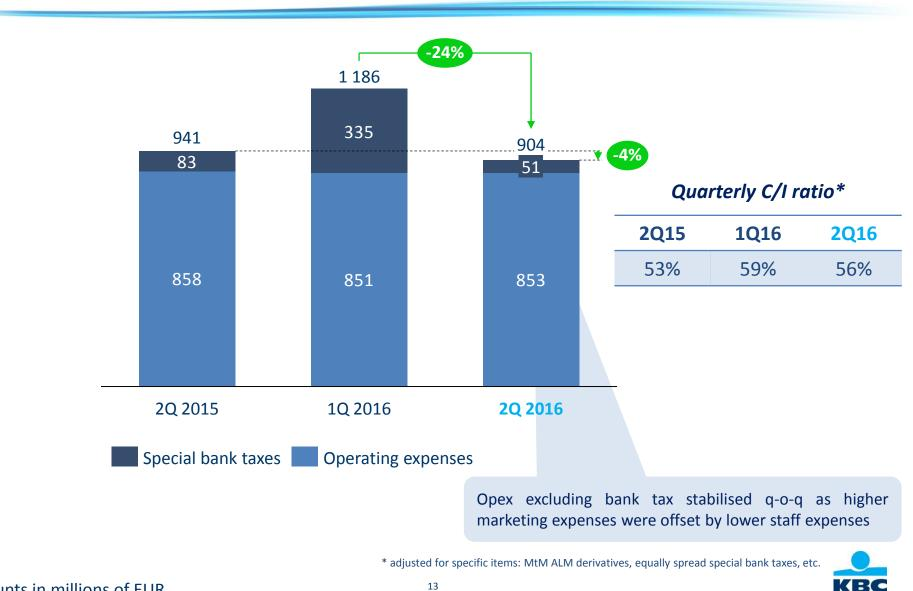
Other net income





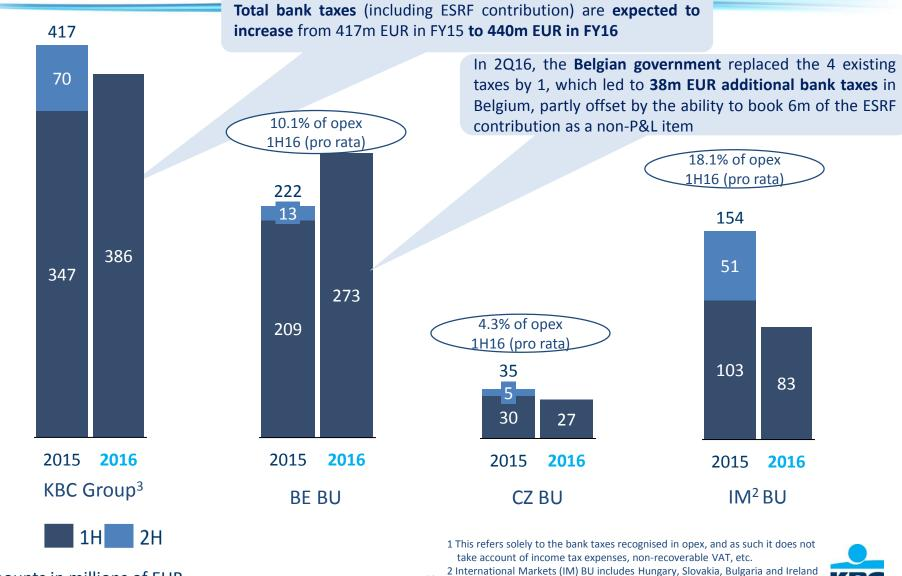
Operating expenses:

Expenses down, due entirely to lower bank taxes



Special bank taxes¹:

Represent 10.5% of operational expenses of 1H 2016 (pro rata)



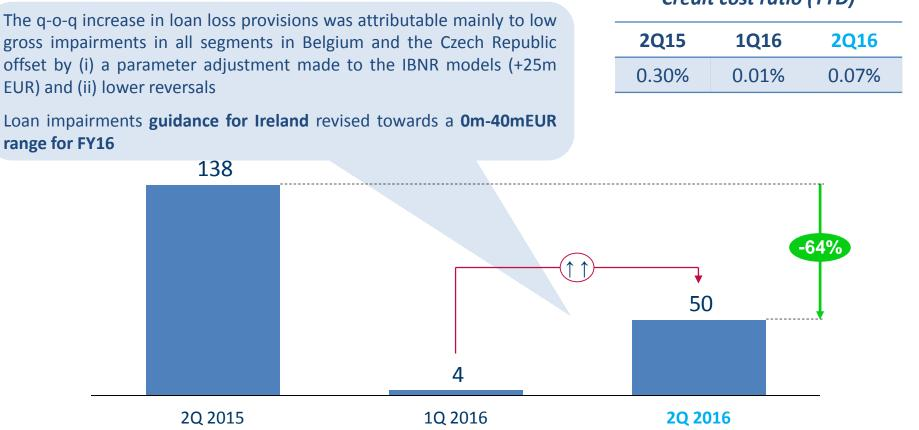
Amounts in millions of EUR

14 3 KBC Group also includes Group Centre

Asset impairments:

Low asset impairments and excellent credit cost ratio (historic average '99-'15 of 0.52%)

Impairments on loans and receivables



Credit cost ratio (YTD)









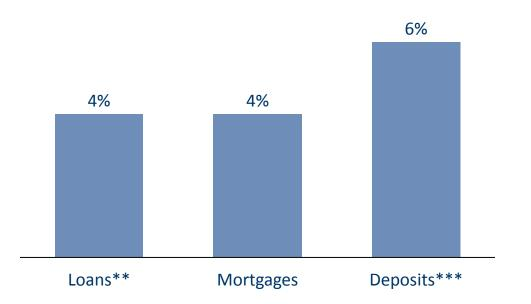


KBC Group Balance sheet, capital and liquidity

Balance sheet (1/2):

Loans and deposits continue to grow in most core countries

Y-O-Y ORGANIC* VOLUME GROWTH FOR KBC GROUP



* Volume growth making abstraction of Fx effects and divestments/acquisitions

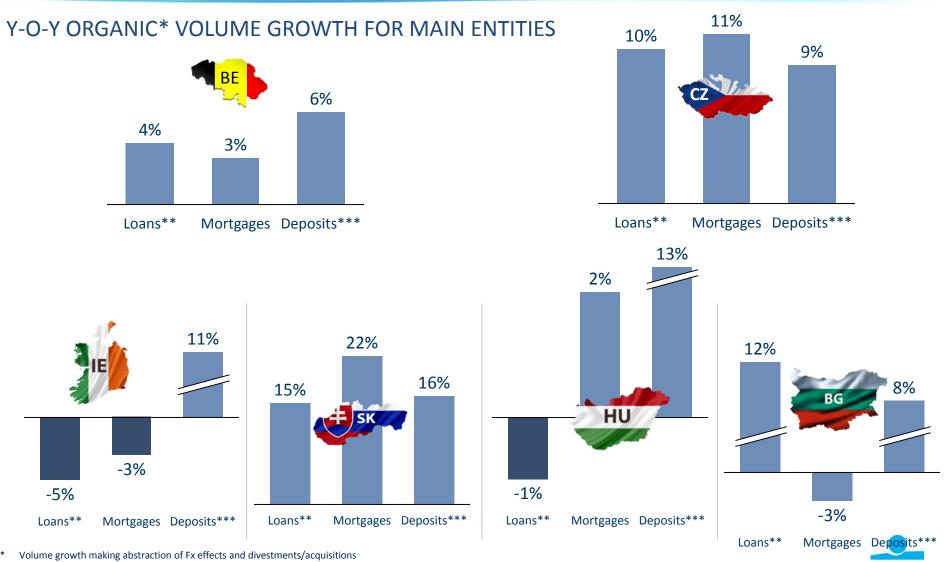
** Loans to customers, excluding reverse repos (and bonds)

*** Customer deposits, including debt certificates but excluding repos. Please be aware of the significant impact of calling most of the hybrid tier-1 instruments and maturing wholesale debt



Balance sheet (2/2):

Loans and deposits continue to grow in most core countries



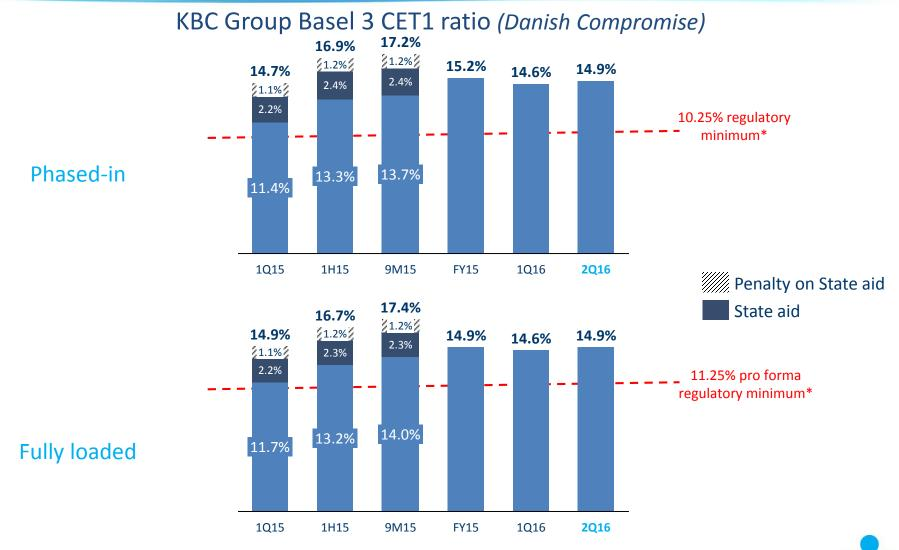
** Loans to customers including reverse repos (and not including bonds)

*** Customer deposits, including debt certificates and including repos

KEC

Capital and liquidity ratios (1/2):


Capital ratio resides comfortably above regulatory minimum



* Minimum capital requirements set by the ECB (9.75%) and the NBB (0.5%), i.e. an aggregate 10.25% for 2016. As announced by the NBB, the systemic buffer (CET1 phased-in of 0.5% in 2016 under the Danish Compromise) will gradually increase over a 3-year period, reaching 1.5% in 2018 19

Capital and liquidity ratios (2/2): Liquidity continues to be strong

KBC Group's liquidity ratios*



* Liquidity coverage ratio (LCR) and net stable funding ratio (NSFR) are calculated based on KBC's interpretation of the current Basel Committee guidance, which may change in the future. The LCR can be relatively volatile in future due to its calculation method, as month-to-month changes in the difference between inflows and outflows can cause important swings in the ratio even if liquid assets remain stable













KBC Group 2Q & 1H 2016 wrap up





✓ Successful underlying earnings track record

✓ Solid capital and robust liquidity position



Looking forward

- KBC Group is the bank-insurer that puts its clients centre stage, even in demanding economic circumstances
- We expect the remainder of 2016 to be a year of sustained economic growth in both the euro area and the US, despite the continuing low level of interest rates, the volatility on the financial markets and higher than average economic & political uncertainty

Management guides for:

- continued stable and solid returns for the Belgium& Czech Republic Business Units
- Ioan impairments for Ireland towards a 0m-40mEUR range for FY16
- a phased-in B3 common equity ratio of minimum 10.25% for 2016
- LCR and NSFR of at least 105%



KBC Group introduces an interim dividend policy

✓ KBC refines its dividend policy:

- Starting as of this year, KBC aims to pay each year an interim dividend of 1 EUR per share in November of the accounting year, as an advance on the total dividend. This will ensure a more evenly distributed cash flow to shareholders throughout the year
- The current pay-out ratio policy (i.e. dividend + AT1 coupon) of at least 50% of consolidated profit is confirmed
- At its meeting held on 10 August 2016, the KBC Board of Directors approved an interim dividend* of 1 EUR per share, an advance payment on the total 2016 dividend. This dividend will be paid on 18 November 2016

* Ex-coupon date: 16 November 2016; Payment date: 18 November 2016



'Our goal is to ensure that our clients, shareholders and other stakeholders benefit from our activities, something which all our employees are committed to working towards. The Best Bank Awards for Belgium and Hungary which we received in July are not only an encouraging signal for us, they also fill us with pride. We are genuinely grateful for the trust our clients place in us and this yet again illustrates the success of our bankinsurance model.'

Johan Thijs, CEO KBC Group

